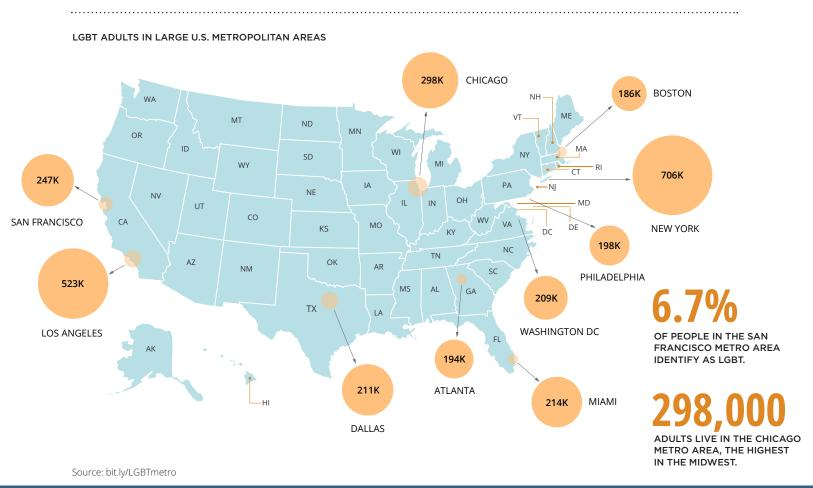
# The Williams Institute

RESEARCH THAT MATTERS

We believe in data. The Williams Institute is committed to producing rigorous, independent research on sexual orientation and gender identity. For 20 years, we have supplied policymakers with facts that illuminate the impact of law and policy on the lives of LGBT people. 2021 was no different. In a year marked both by unprecedented support for LGBTQ people by the federal government and unparalleled opposition to transgender rights by state legislatures, the Williams Institute's data informed real-world solutions. Take a look at some of our most groundbreaking findings from the past year.



# 2021 Data in Review

### January

▶ President Biden signs an executive order directing agencies to interpret federal laws prohibiting sex discrimination to include sexual orientation and gender identity.

## **February**

One year into the COVID-19 pandemic, the death toll reaches 500,000 in the United States.

## **April**

Arkansas lawmakers enact a bill that prohibits access to gender-affirming care for transgender youth.

#### DISCRIMINATION



Nearly half of LGBT workers have experienced unfair treatment at work because of their LGBT status.



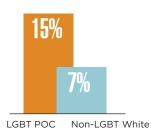
▶ 9% of LGBT employees report discrimination in the past year, despite the U.S. Supreme Court's 2020 decision in Bostock v. Clayton County.



▶ More than one in ten LGBT employees of color report being fired or not hired because of their sexual orientation or gender identity in the last year.

#### COVID-19

**HEALTH IMPACT** 



LGBT people of color are twice as likely as non-LGBT white people to have tested positive for COVID-19.

#### **ECONOMIC IMPACT**

LGBT people of color are as likely to report being less able to pay for household goods in the past two weeks.



**29**%

14%

LGBT POC

Non-LGBT White

and 3X

as likely to report being less able to pay their rent or mortgage as non-LGBT white people.



**26**%

9%

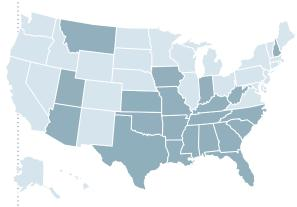
LGBT POC

Non-LGBT White

#### DISCRIMINATION

#### GENDER AFFIRMING CARE

During this legislative session, lawmakers in 21 states introduced bills to ban gender-affirming medical care for transgender youth.



45,100

#### TRANSGENDER YOUTH

are at risk of being denied genderaffirming medical care due to proposed and enacted state bans.



1,450

#### TRANSGENDER YOUTH

ages 13-17 in Arkansas are prohibited from accessing genderaffirming care in the state.

Source: bit.ly/LGBTworkplace

Source: bit.ly/LGBTCOVIDsurge

Sources: bit.ly/TransGAbans

## May

Nevada lawmakers pass a bill that modernizes the state's HIV criminalization laws.

### June

► The U.S. State Department announces a policy allowing X gender markers on passports and eliminating medical requirements for gender marker changes.

# August

► The U.S. Supreme Court blocks the Biden administration's extension of the federal eviction moratorium.

#### CRIMINALIZATION

#### **HIV CRIMINALIZATION**



▶ Black men are disproportionately impacted by HIV and the enforcement of HIV criminal laws in Nevada.



10% Population of Black men in Nevada

**28%** of those living with HIV

40% of those with an HIV arrest

61% of those with an HIV conviction

► Women make up 16% of PLWH in Nevada. One-third of all people arrested for HIV crimes in the state are women.



#### IDENTIFICATION

# ††††††††††† 1.2 million

LGBTQ ADULTS IN THE U.S. IDENTIFY AS NONBINARY

476,000

#### TRANGENDER ADULTS IN THE U.S.

are without any identification with the correct gender marker.



Michigan has the highest percentage of transgender adults without an ID that lists the correct gender, and Delaware has the lowest.



31% ▶ Delaware

Sources: bit.ly/NonbinaryLGBTQ bit.ly/GenderMarkers

#### HOUSING

LGBT people are more likely to be renters.



Non-LGBT Adults LGBT Adults

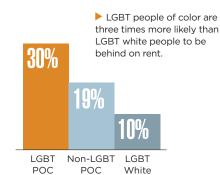
Nearly one in five LGBT renters report not being caught up on rent. Nearly half of them fear they may be evicted within the next two months.

#### BEHIND ON RENT

#### FEAR EVICTION







Source: bit.ly/LGBTeviction

Source: bit.ly/HIVCrimNV

# UCLA Williams Institute

# September

Switzerland becomes the 30th country in the world to legalize samesex marriage.

## October

▶ President Biden declares October 11 Indigenous Peoples' Day in honor of America's first inhabitants.

### November

Marquiisha Lawrence, a Black transgender woman, becomes the 45th transgender person to be killed this year by violent means, making 2021 the deadliest year on record.

#### INTERNATIONAL

Since 1980, 56 countries have experienced an increase in acceptance of LGBTI people, 62 experienced no change, and 57 showed a decrease.

Iceland Norway Netherlands Sweden Canada



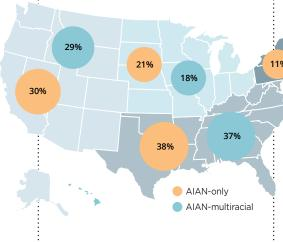
Ethiopia Somaliland Zimbabwe Tajikistan Azerbaijan

SWITZERLAND RANKS

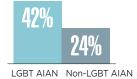
#### DISCRIMINATION

285,000

AMERICAN INDIAN AND ALASKAN NATIVE ADULTS IN THE U.S. IDENTIFY AS LGBT



LGBT AIAN adults are almost twice as likely as non-LGBT AIAN adults to live with depression.



**81**%

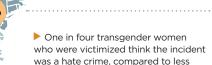
of LGBT AIAN adults have experienced discrimination within the past year.

#### VIOLENCE

Transgender people are over



as likely as cisgender people to experience violent victimization.

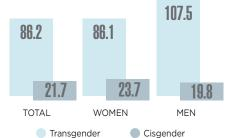


than one in ten cisgender women.



Hate crimes against transgender women

#### VICTIMIZATION RATES PER 1,000 PEOPLE



Transgender Cisge

About 1/2 of all violent victimizations are not reported to police.

OUT OF 175 COUNTRIES IN LGBTI ACCEPTANCE

Sources: bit.ly/GAIUpdate

Source: bit.ly/AIANSES

Source: bit.ly/transvictimized